

# Surtronic<sup>®</sup> Duo



### Portable surface roughness testers



#### What it does

The Surtronic Duo is superior portable surface roughness tester that measure multiple roughness parameters with a 1-button click. Roughness measurement parameters such as Ra, Rz, Rp, Rv and Rt are displayed on a brightly lit intuitive 2.4" LCD colour display. Its rechargeable battery operation makes it a convenient way of performing fast, easy and precise on-the-spot measurements in almost any environment and surface.

#### How it does it

The hard-wearing diamond stylus is drawn across the part with a precision motorised traverse mechanism to ensure that the correct horizontal distance is travelled. Vertical movement of the stylus is detected by a high quality piezo-electric pick-up as it travels across peaks and valleys which converts mechanical movement into electrical signals. The electrical signal is digitised and sent to a microprocessor for instant calculation of surface parameters using standardised algorithms.



#### **USB** Mini charging

The mini USB port can be used for charging with the included mains charger (or with any standard USB charger).



### Surtronic<sup>®</sup> Duo

#### Bluetooth technology

Quick, reliable communication between traverse and display/ control unit.

The add

#### Measure

Tactile measurement button great for challenging orientations

#### Separates

The Duo splits into a display/control unit and traverse unit via a slide and lock mechanism.

### Diamond stylus and piezoelectric pick-up

The hard wearing, robust piezoelectric pick-up stylus with diamond tip assures very reliable measurement.

Li-Poly battery

Most advanced rechargeable battery technology for unrivalled reliability and battery life.

#### Profile graph

Clear detailed graph showing measurement area – excellent for visually identifying defects.



Simple 3-button navigation

Charge from mains or any standard USB charging port.

#### Rubberised moulding

Enhanced durability and improved grip provides unbeatable protection in harsh shop floor environments.

#### Keeping it simple

The Surtronic philosophy keeps the process simple. It is the perfect tool for any inspector to check surface roughness even in the most demanding applications.

- Incoming inspections
- Final inspection before shipment
- Process control on the production line
- Checking large components or structures

#### Standards and traceability

The reference standard supplied can be used both to calibrate the instrument and check for stylus wear to ensure the most accurate results are always being achieved.

Measurement	Best capability
Roughness standards (Ra)	±(2% + 0.004 μm)
Workpiece or component surface texture (Ra)	±3% of measured value per trace

#### UKAS calibration and testing

Taylor Hobson provides full certification for artefacts and instruments in our purpose built ISO graded clean room UKAS facility. Our UKAS laboratory is able to measure all of the parameters associated with surface texture, including French, German, USA and Japanese derivatives.





# Tough, fast and reliable handheld roughness testers...

Durable roughness testers for shop floor, industrial & inspection room applications



#### Fast and reliable

Simply press the measurement button and in a few seconds a full set of traceable measurement results including a detailed profile graph is displayed.

#### Built to last, by design...

Impact resistant rubberised mouldings surround a recessed, Mylar protected high durability screen making the unit robust enough for even the most demanding industrial environments.

#### InstantOn

By utilising InstantOn technology these instruments are ready to measure in less than 5 seconds from switching on!

#### In situ measurements

Monitor wear and roughness changes in situ during product's life. E.g. monitoring changes in turbine blade roughness as an early warning sign for defects and efficiency losses.

#### User-friendly, not user-hostile!

The Surtronic Duo are as simple and easy-to-use as any SmartPhone. Users have the advantage of the intuitive quick access 3-button menu and its crisp 2.4" daylight readable industrial colour LCD screen

#### **Bluetooth connectivity**

This next generation bluetooth technology boasts super efficient connectivity allowing wireless communication between the display unit and traverse unit.

#### Built for power...

Powered by heavy duty reliable Li-Poly technology, the Surtronic Duo operates 24/7 with over 2000 measurements from a single charge.

#### Parameters available: ISO 4287 Roughness\*

- Rt total profile height
- **Rp** maximum profile peak height
- Rv maximum profile valley depth
- Rz maximum height of the profile
- Ra arithmetic mean deviation

Other parameters include: Rsk, Rku, Rq, Rz1max \* Includes primary parameters

### **Applications**




















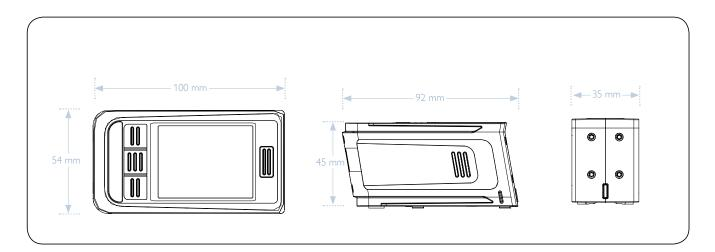
#### and many more ...

Process control	_	Grinding, turning, milling, honing, polishing, extrusion
Heavy industry	_	Shipbuilding, pipelines, sheet steel
Aerospace	_	Turbine blades, turbine shafts, wing composites
Other	_	Print rollers, flooring, bonding, glass

### **Technical specification**

Instrument p	erformance	Surtronic <sup>®</sup> Duo		
Gauge	Resolution	0.01 μm (0.4 μin) 0.01 μm (0.4 μin)		
Measurement	Range (Ra)	Up to 40 µm (1600 µin) Up to 40 µm (1600 µin)		
	Range (Rz, Rv, Rp, Rt)	Up to 199 µm (7800 µin) Up to 199 µm (7800 µin)		
	Repeatability	2 % of value + noise		
	Accuracy	5 % of reading + 0.1 µm (4 µin)		
	Noise	0.1 μm (4 μin)		
Calibration	Process	Automatic software calibration		
	Standard	Able to calibrate to ISO 4287 Roughness Standards		
Parameters	Standards	ISO 4287		
	ISO 4287 (Roughness)	Ra, Rz, Rp, Rv, Rt, Rz1max, Rsk, Rq, Rku		
	ISO 4287 (Primary)	Pa, Pz, Pp, Pv, Pt		
Technical		Surtronic <sup>®</sup> Duo		
Data output	On-screen	Up to 5 results per page, selectable on-screen graph		
Battery	Charger	Mini USB 5V 1A 110-240 VAC 50 / 60 Hz		
	Charging time	4 hours		
Power	Battery life	> 10,000 measurements per charge		
	Standby time	5,000 Hours		
	InstantOn	Max 5 sec from standby to ready to measure		
	Auto-sleep function	5 minutes		
Instrument c	apability	Surtronic <sup>®</sup> Duo		
Pick-up assembly	Pick-up type	Piezoelectric		
	Stylus type	Diamond, Radius 5 µm (200 µin)		
Gauge	Gauge force	200 mg		
	Measurement type	Skidded		
Filter	Filter type	Gaussian		
	Filter cut-off	0.8 mm		
Traverse	Traverse length	5 mm (0.2 in)		
	Traverse Speed	2 mm/sec (0.08 in/sec)		
Display	Units	μm / μin		
Environment	al/physical	Surtronic <sup>®</sup> Duo		
Physical	Weight including pickup	0.4 Kg (14 oz)		
specifications	Power source	Li-Poly rechargable battery		
Operating conditions	Temperature	5 - 40 °C (41 - 104 °F)		
	Humidity	0 - 80 % non-condensing		
Storage conditions	Temperature	0 - 50 °C (32 - 122 °F)		
	Humidity	0 - 80 % non-condensing		

### Surtronic<sup>®</sup> Duo dimensions



#### What is a skid?

Surtronic Duo is a skidded device. The skid guides the pick-up along the workpiece, with the workpiece itself forming the datum for measurement. This method usually eases set-up by reducing the need for leveling. It also reduces the effects of vibration due to a much smaller measuring loop.

The skid is an integral part of the gauge and has a radius large enough to prevent movement in and out the roughness characteristics of the surface. The stylus and the skid are independent in their height (Z) movement but move together in the measurement direction. Surface deviations are recorded as the difference between the stylus and the skid movement in the Z direction.

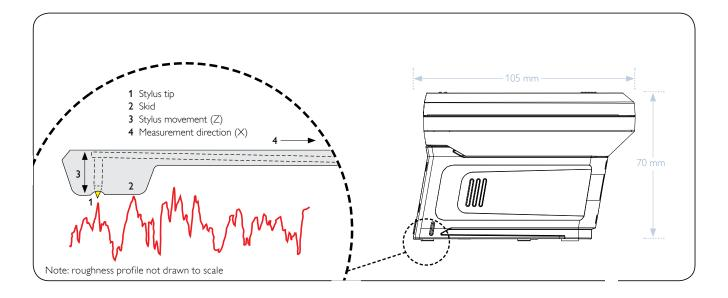
The skid will act as a mechanical filter, taking out much of the general form of the component. Also, wavelengths greater than the diameter of the skid will not register.

## How much difference does the stylus tip size make?

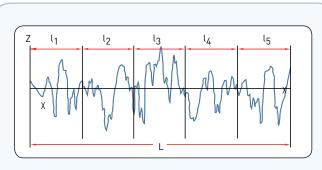
These instruments use a 5  $\mu$ m (200  $\mu$ in) stylus tip radius. This suits their purpose as a portable tool for checking roughness in three ways:

- **Durability** It is less likely to be damaged even when subjected to mishandling.
- Maintenance It is easier to remove dirt and oil that collects on the tip during use.
- **Suitability** It acts as a filter to remove the highest surface frequencies that are more reliably measured in a controlled environment.

Other Taylor Hobson instruments use a stylus with a tip radius of 2  $\mu$ m (80  $\mu$ in). This smaller radius coupled with an inductive gauge head having low contact force enables analysis of even the smallest surface imperfections.



### Amplitude parameters



Ra, Rq, Pa, Pq

I1 - I5 are consecutive and equal sampling lengths (I the sampling length corresponds to filter cut-off length  $\lambda_{\text{C}}).$ 

The evaluation length 'L' is defined as the length of profile used for assessing surface roughness parameters (usually containing several sampling lengths; five consecutive sampling lengths are taken as standard).

**Ra** is the universally recognised, and most used, international parameter of roughness. It is the arithmetic mean of the absolute departures of the roughness profile from the mean line.

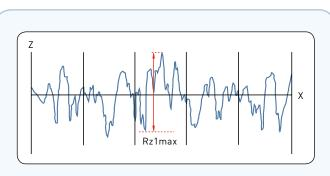
$$Ra = \frac{1}{l} \int_{0}^{l} |z(x)| dx$$

**Rq** is the rms root-mean-square (rms) value of the departures of the profile from the mean line.

$$Rq = \sqrt{\frac{1}{l} \int_{0}^{l} z^{2}(x) dx}$$

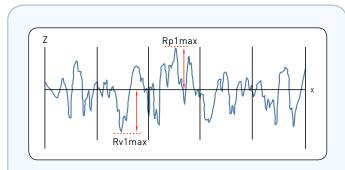
**Pa** and **Pq** are the corresponding parameters from the primary profile.

Note: Rq is sometimes referred to as RMS.



Rz1max

**Rz1max** is the largest peak to valley in any sampling length within the evaluation length.



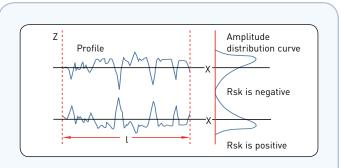
Rv, Rp, Rt, Pv, Pp, Pt,

\*Rv is the maximum depth of the profile below the mean line within the sampling length.

\***Rp** is the maximum height of the profile above the mean line within the sampling length.

**Rt** is the maximum peak to valley height of the profile in the evaluation length.

**Pv, Pp** and **Pt** are the corresponding parameters from the waviness and primary profiles, respectively.



Rsk, Rku

**Rsk – Skewness** – is the measure of the symmetry of the profile about the mean line. It will distinguish between asymmetrical profiles of the same  $R_a$  or  $R_0$ .

$$Rsk = \frac{1}{Rq^3} \left[ \frac{1}{l} \int_0^l z^3 (x) dx \right]$$

**Rku – Kurtosis** – is a measure of the sharpness of the surface profile.

$$Rku = \frac{1}{Rq^4} \left[ \frac{1}{l} \int_0^l z^4 (x) dx \right]$$

Rsk and Rku are calculated within the sampling length.

\* Most parameters are defined over one sample length, however in practice more than one sample length is assessed (usually five) and the mean calculated. This provides a better statistical estimate of the parameter's measured value.

### Surface finish fundamentals

The surface of every component has some form of texture which varies according to its structure and the way it has been manufactured. These surfaces can be broken down into three main categories: Roughness, Waviness and Form. In order to control the manufacturing process or predict a component's behaviour during use, it is necessary to quantify surface characteristics by using surface texture parameters.

Surface texture parameters can be separated into three basic types:

**Amplitude parameters** – Measurement of the vertical characteristics of the surface deviations

**Spacing parameters** – Measurement of the horizontal characteristics of the surface deviations

**Hybrid parameters** – Combinations of spacing and amplitude parameters

Sample length – The profile is divided into sample lengths I, which are long enough to include a statistically reliable amount of data. For roughness and waviness analysis, the sample length is equal to the selected cut-off.

Cut-off (Lc) – A cut-off is a filter that uses either electronic or mathematical means to remove or reduce unwanted data in order to look at wavelengths in the region of interest. The sample length is also known as the cut-off length.

**Evaluation length** – The length in the direction of the X axis used for assessing the profile under evaluation. The evaluation length may contain one or more sample lengths. For the primary profiles the evaluation length is equal to the sample length.

**Standards** – Where appropriate Taylor Hobson equipment follows procedures as determined in ISO 3274-1996, ISO 4287-1997, ISO 4288-1996, ISO 11 562 and other international standards.

All parameters using either Roughness, Waviness or Primary Profiles conform to the following assumptions:

- T = Type of profile, either R (Roughness) or W (Waviness) or P (Primary)
- n = Parameter suffix, e.g. q, t, p, v, etc.
- N = Number of measured sampling lengths

When a parameter is displayed as Tn (e.g. Rp), then it is assumed that the value has been measured over 5 sampling lengths. If the number of measured sampling lengths is other than 5 sampling lengths, then the parameter shall display this number thus TnN, e.g. Rp2.

**Max rule** – If a parameter also displays max (e.g. Rz1max) then the measured value shall not be greater than the specified tolerance value. If max is not displayed (e.g. Rp) then 16% of the measured values are allowed to be greater than the specified tolerance value.

See ISO 4288-1996 for more details of the Max and 16% rules.

Recommended cut-off ISO 4288-1996								
Periodic profiles	Non-perio	dic profiles	Cut-offs	Sampling length/ evaluation length				
Spacing distance Sm (mm)	Rz (µm)	Ra (µm)	lc (mm)	lc/L (mm)				
>0.013 to 0.04	(0.025) to 0.1	(0.006) to 0.02	0.08	0.08/0.4				
>0.04 to 0.13	>0.1 to 0.5	>0.02 to 0.1	0.25	0.25/1.25				
>0.13 to 0.4	>0.5 to 10	>0.1 to 2	0.8	0.8/4				
>0.4 to 1.3	>10 to 50	>2 to 10	2.5	2.5/12.5				
>1.3 to 4	>50 to 200	>10 to 80	8	8/40				

### Accessories and spares

#### Portable hybrid solar rechargeable power bank\*

Portable power bank for charging the Surtronic Duo on the go. Can be charged by USB, mains AC or sunlight.

Code SC-15





Mini USB charger 5V 1A 110-240 VAC 50/60 Hz with international adapters

Code SC-10



#### **5** Calibration standard

For calibrating and checking the Surtronic Duo instrument.

Code CS-20

Ra 5.81 µm (229 µin)

### 6 Magnetic base\*

Lightweight compact base specially designed to allow for measurements in multiple orientations including upside down on metallic surfaces.

Ompact portable carry bag

Helps secure the Surtronic Duo and prevent accidental drops

involving measuring at heights.

4 Hard transport case\*

especially for applications

Code SA-51

Air and water tight

case that provides

the Surtronic Duo

transportation.

Code SA-55

with extra protection for safe storage and/or

Code SA-41



#### \* Not supplied as standard with Surtronic Duo

All accessories listed above are available for order. Please contact your local Taylor Hobson representative for additional or special requirements.

#### 10